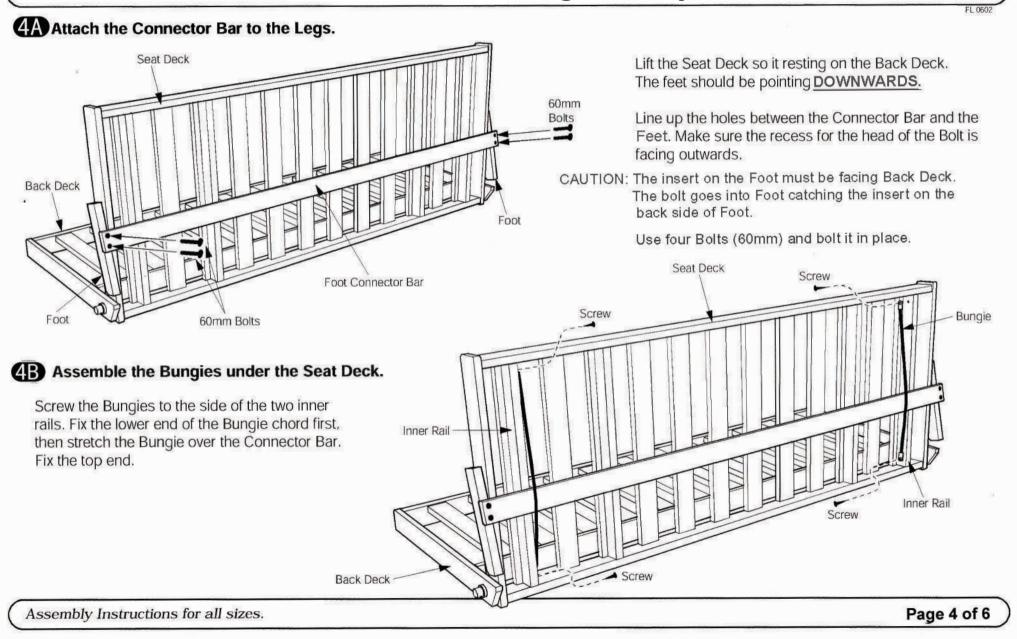
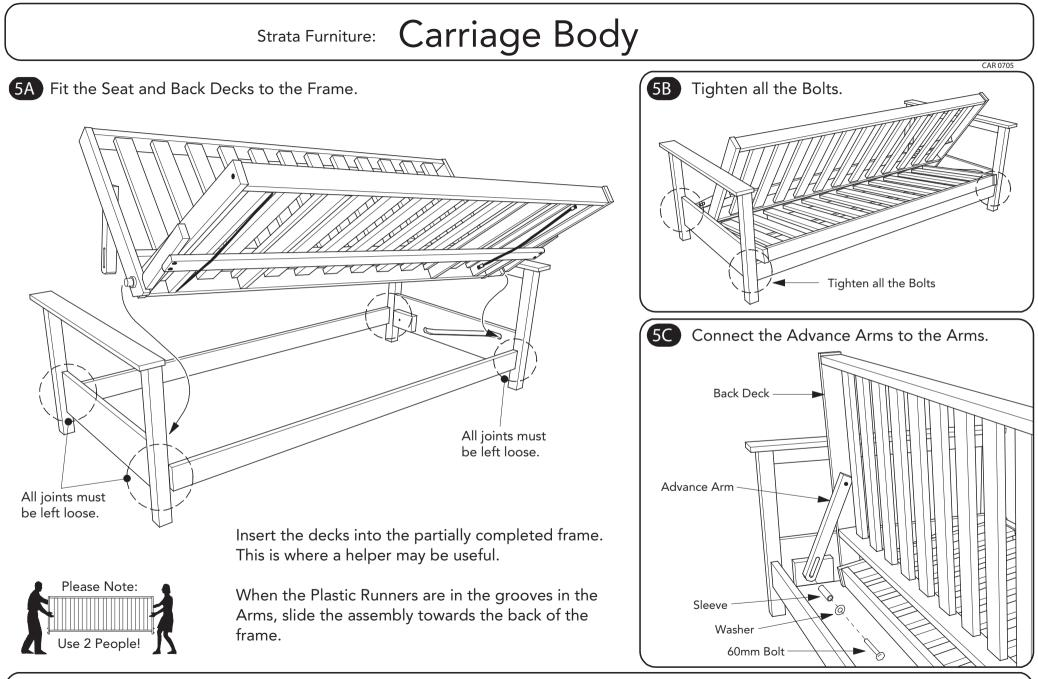


## Strata Furniture: Carriage Body

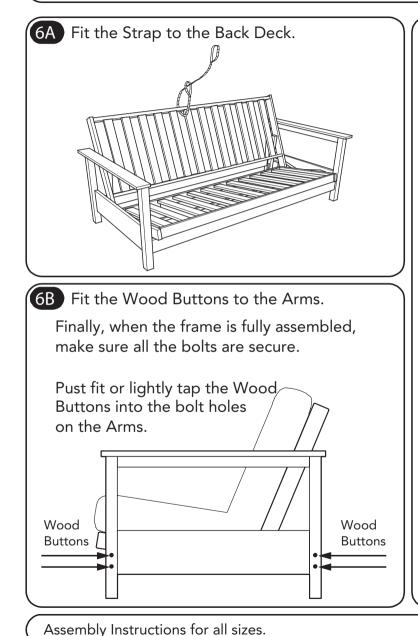




Assembly Instructions for all sizes.

Page 5 of 6

## Strata Furniture: Carriage Body



To convert into couch position: **Operating Instructions:** 

- Remove any pillows and other obstructions. Reach to the back and lay the strap on top of the mattress.
- Lift up the seat deck into a vertical position.
- Resting seat deck on your hip, push the foot connector down all the way so that the foot connector touches the side rail -It is Very Importanthat the feet are in proper position - see diagram.

Correct Foot position

- With one hand lightly push the seat deck down and with other hand pull the back using the Strap, making sure that the matress clears back rail. Push the seat deck in all the way.
- DO NOT FORCE the frame should operate easily.

Operating Instructions: To convert into bed position:

- Lift up the seat deck into avertical position.
- Resting seat deck on your hip, rotate the foot connectortowards you until the feet are fully extended.
- Set the frame down gently.

Note: Never lift the frame by the arm caps - Always lift from the bottom of the arms.

Page 6 of 6

CAR 0705